

Laboratory-based Virology Weekly Report

Week 23 ending 12 June, 2022

The laboratory-based surveillance for influenza and common respiratory viruses is carried out all-year-around by the NZ virus laboratory network consisting of the WHO National Influenza Centre (NIC) at ESR and six hospital laboratories in Auckland (2), Waikato, Wellington, Christchurch and Dunedin. This laboratory network tests specimens ordered by clinicians for hospital inpatients and outpatients during normal clinical practice (serving ~70% of the NZ population). In addition, this laboratory network also conducts testing for public health surveillance, including SARI, ILI and WellKiwis (i.e. SHIVERS) cohort surveillance.

Caution is needed in the interpretation : 1) Sample collection is ordered by clinicians based on clinical judgement for patient management, rather than a systematic sampling approach for surveillance; 2) The number of laboratory tests can be influenced by testing priorities and demands, reagent and resource availability; 3) Testing technology and instruments evolve over the years which may have contributed to improved sensitivity for detection in recent years.

Tables and Figures below show the weekly influenza and common non-influenza viruses reported from the laboratory network in 2022. (Note: SARS-CoV-2 is reported: <u>https://nzcoviddashboard.esr.cri.nz/#!/</u>)

Influenza viruses	Total
No. of positive specimens	3060
Influenza A	3059
A (not subtyped)	2082
A(H1N1)pdm09	15
A(H1N1)pdm09 by PCR	13
A/Victoria/2570/2019 (H1N1)pdm09 - like	2
A(H3N2)	962
A(H3N2) by PCR	962
A/Hong Kong/2671/2019 (H3N2)-like	0
Influenza B	1
B (lineage not determined)	1
B/Yamagata lineage	0
B/Yamagata lineage by PCR	0
B/Phuket/3073/2013 - like	0
B/Victoria lineage	0
B/Victoria lineage by PCR	0
B/Washington/02/2019-like	0

Table 2. Non-influenza respiratory viruses reported, since 1 January 2022

Non-influenza respiratory viruses	Total
No. of positive specimens	3069
Respiratory syncytial virus (RSV)	6
Parainfluenza 1 (PIV1)	2
Parainfluenza 2 (PIV2)	0
Parainfluenza 3 (PIV3)	35
Rhinovirus (RV)	2197
Adenovirus (AdV)	268
Human metapneumovirus (hMPV)	175
Enterovirus	386





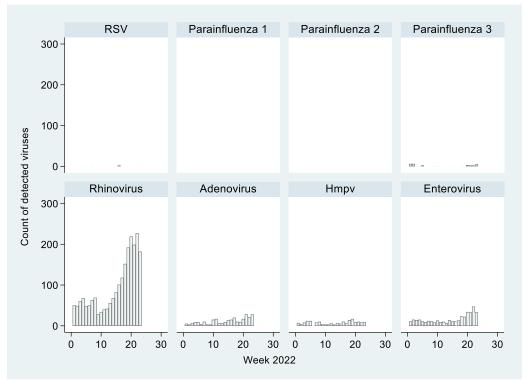
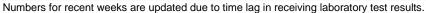


Figure 1. Non-influenza respiratory viruses reported, since 1 January 2022, by week.



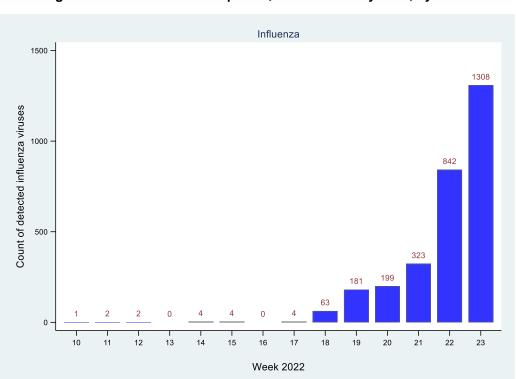


Figure 2. Influenza viruses reported, since 1 January 2022, by week.

This weekly report is compiled by ESR. For more information please contact: Tim Wood: T: +64 4 529 0611 E: Tim.Wood@esr.cri.nz Sue Huang: T: +64 4 529 0606 E: Sue.Huang@esr.cri.nz

Institute of Environmental Science & Research Limited ESR NCBID - Wallaceville 66 Ward Street, Wallaceville, Upper Hutt, 5018 Telephone: +64 4 529 0600, Facsimile: +64 4 529 0601

